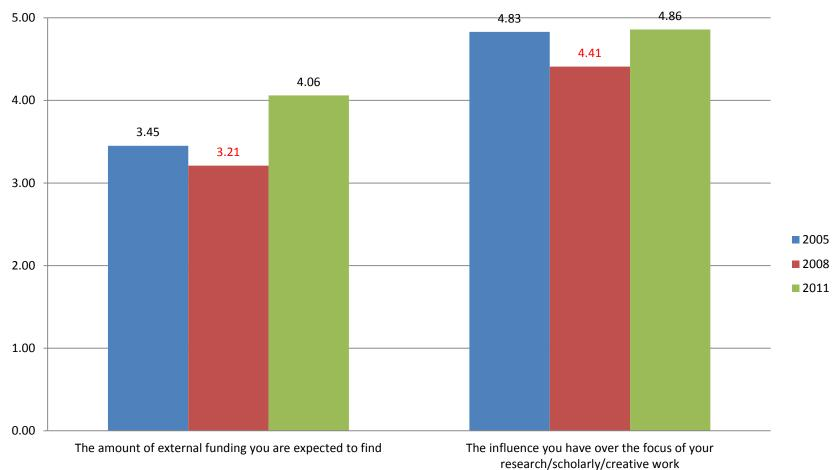
Collaborative on Academic Careers in Higher Education (COACHE)

Tenure-Track Faculty Survey 2011-12

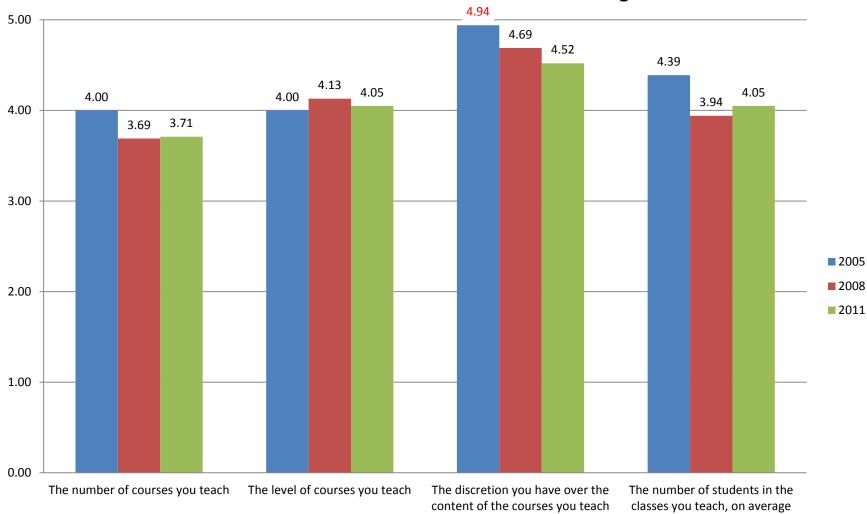
Response

- 21 respondents out of 24 eligible (88%)
- 20 assistant professors, 1 associate professor
- 12 women, 9 men
- 9 faculty of color, 12 white



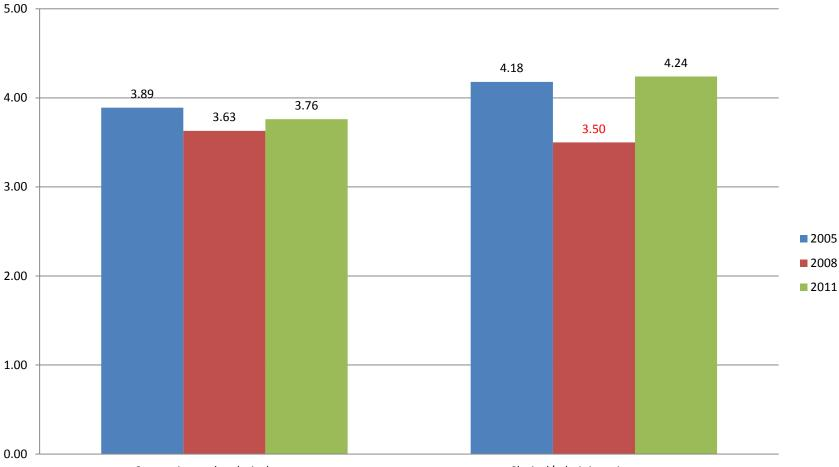
Satisfaction With Nature of Work: Research

Scale: 1=very dissatisfied...5=very satisfied # - Statistically different than 2011 at p<.05 or less



Satisfaction With Nature of Work: Teaching

Scale: 1=very dissatisfied...5=very satisfied

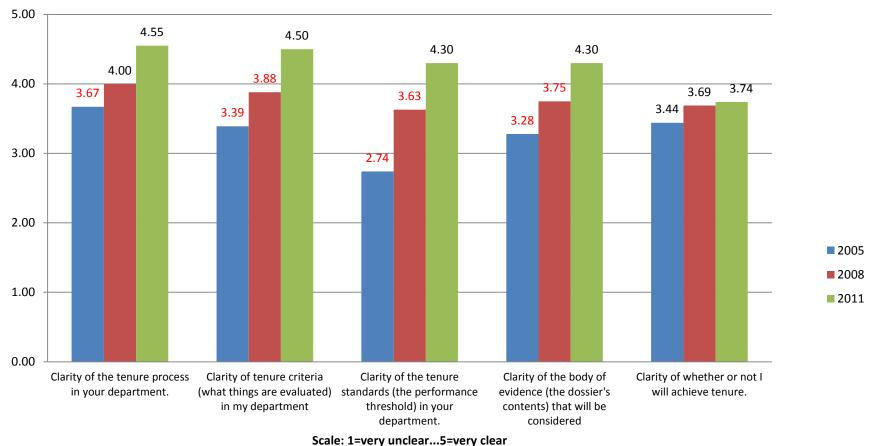


Satisfaction With Facilities and Work Resources

Computing and technical support

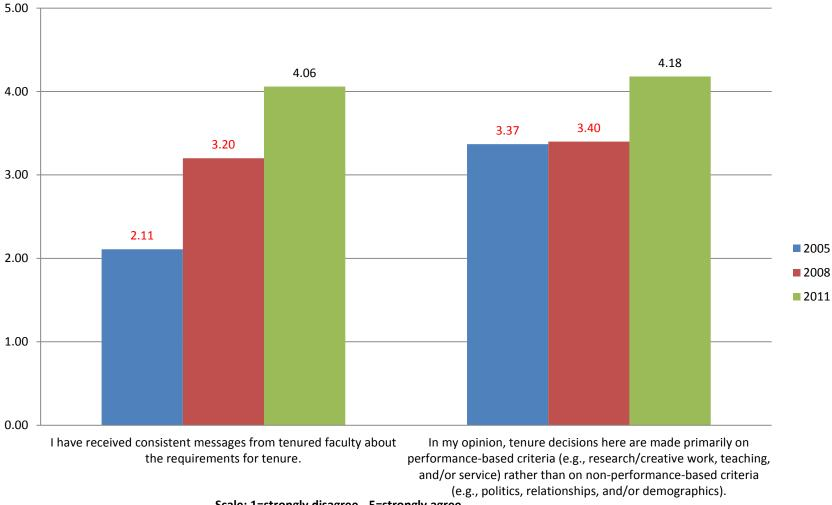
Clerical/administrative support

Scale: 1=very dissatisfied...5=very satisfied



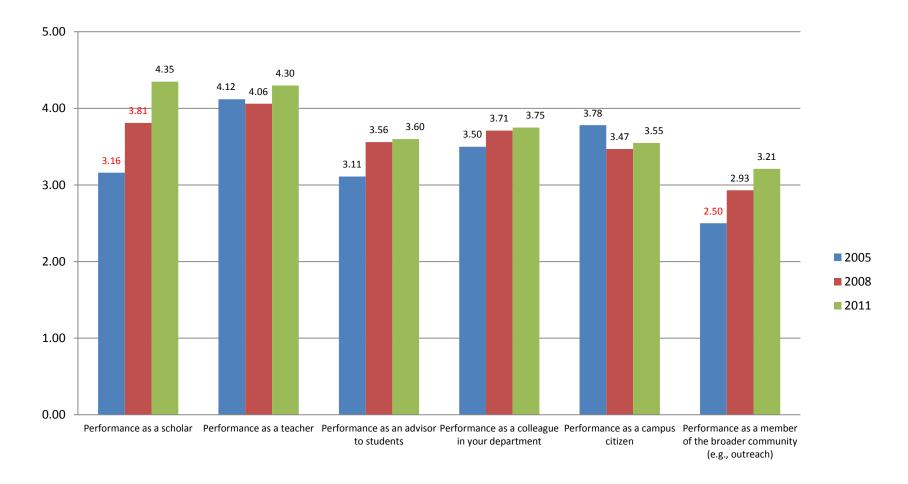
Tenure Policies: Clarity

Tenure Policies

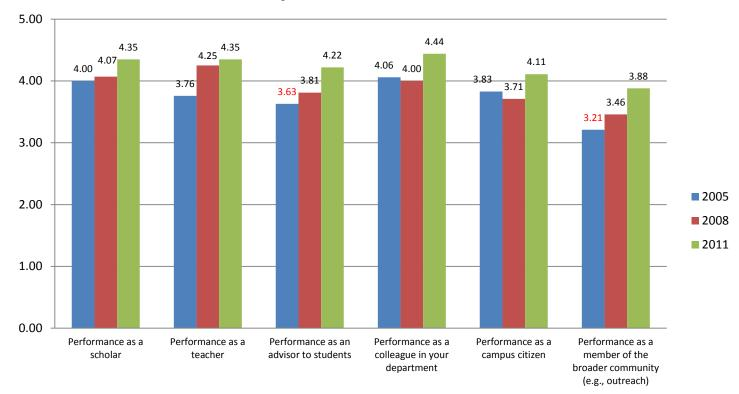


Scale: 1=strongly disagree...5=strongly agree

Tenure Expectations: Clarity

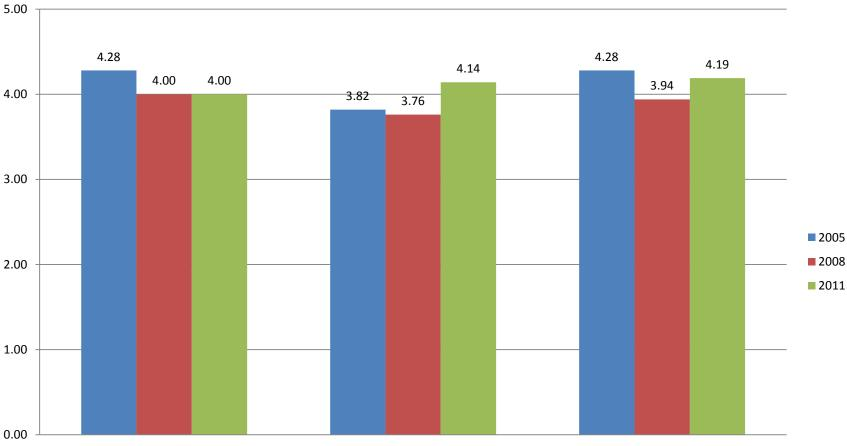


Scale: 1=very unclear...5=very clear # - Statistically different than 2011 at p<.05 or less



Tenure Expectations: Reasonableness

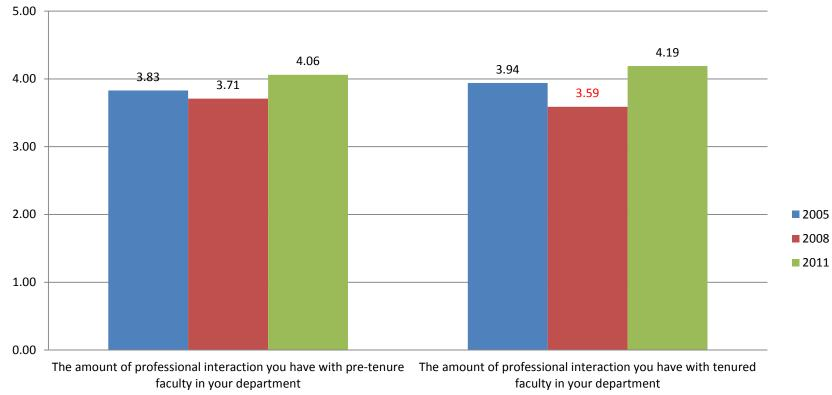
Scale: 1=very unreasonable...5=very reasonable # - Statistically different than 2011 at p<.05 or less



Departmental Collegiality

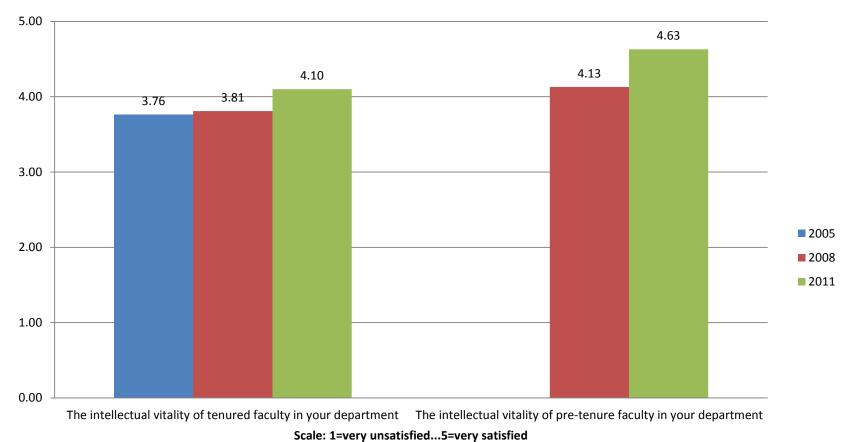
The amount of personal interaction you have How well you fit in your department (e.g. The amount of personal interaction you have with pre-tenure faculty in your department your sense of belonging in your department) with tenured faculty in your department

Scale: 1=very unsatisfied...5=very satisfied

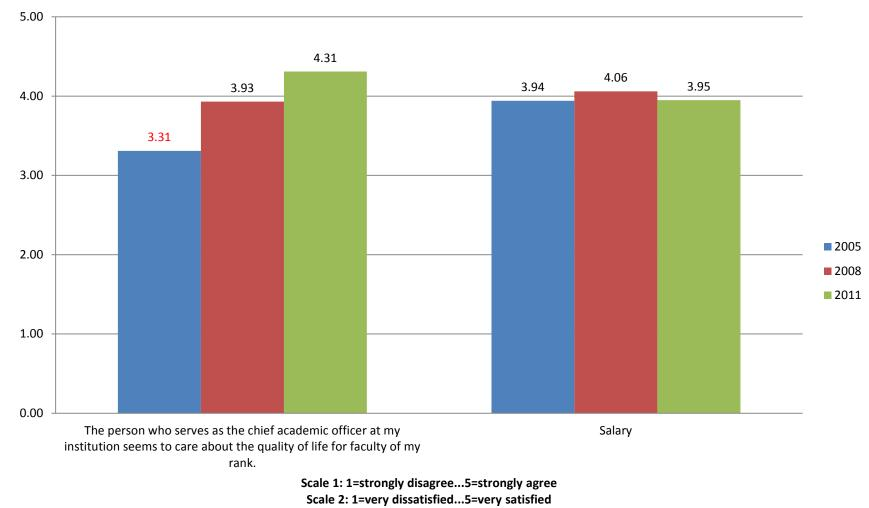


Departmental Engagement

Scale: 1=very unsatisfied...5=very satisfied # - Statistically different than 2011 at p<.05 or less

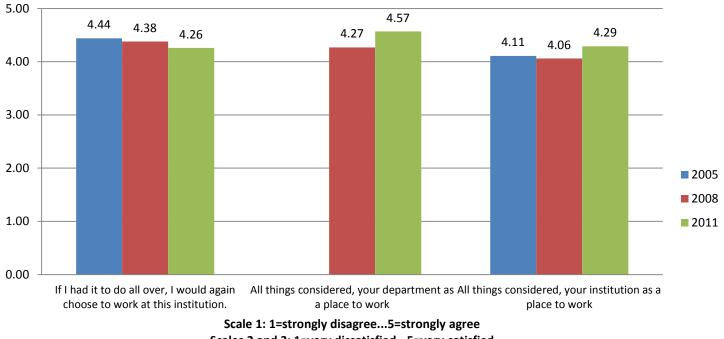


Departmental Quality



Appreciation and Recognition and Salary

Global Satisfaction



Scales 2 and 3: 1=very dissatisfied...5=very satisfied

Two Best Aspects of Working at Hamilton:	2005	2008	2011
quality of undergraduate students	25%	54%	57%
quality of colleagues	26%	11%	33%
quality of the facilities	5%	5%	29%
support of colleagues	34%	14%	19%
support for professional development	17%	6%	19%
academic freedom	0%	17%	14%
compensation	6%	6%	10%
cost of living	11%	7%	10%
opportunities to collaborate with colleagues	0%	0%	5%
manageable pressure to perform	0%	9%	5%
quality of graduate students	0%	0%	0%
support for research/creative work (e.g., leave)	15%	20%	0%
support for teaching	11%	0%	0%
assistance for grant proposals	0%	0%	0%
childcare policies/practices	0%	0%	0%
availability/quality of childcare facilities	0%	0%	0%
spousal/partner hiring program	0%	0%	0%
geographic location	5%	9%	0%
diversity	0%	0%	0%
presence of others like me	0%	0%	0%
my sense of "fit" here	25%	18%	0%
protections from service/assignments	0%	5%	0%
commute	0%	0%	0%
research requirements for t and p	5%	0%	0%
teaching load	16%	0%	0%
tenure/promotion requirements in general	0%	0%	0%
tenure/promotion criteria clarity	0%	0%	0%
tenure/promotion process clarity	0%	0%	0%
other (please specify)	5%	18%	0%
decline to answer	0%	0%	0%
there are no positive aspects	0%	0%	0%

Two Worst Aspects of Working at Hamilton:	2005	2008	2011
spousal/partner hiring program (or lack thereof)	30%	36%	43%
geographic location	40%	32%	43%
teaching load	8%	17%	24%
compensation	0%	0%	14%
lack of diversity	20%	25%	14%
childcare policies/practices (or lack thereof)	11%	0%	10%
availability/quality of childcare facilities	0%	6%	10%
other (please specify)	22%	11%	10%
lack of support for research/creative work (e.g., leave)	9%	0%	5%
my lack of "fit" here	8%	6%	5%
too much service/too many assignments	0%	6%	5%
unrelenting pressure to perform	0%	0%	5%
there are no negative aspects	0%	0%	5%
quality of colleagues	0%	0%	0%
support of colleagues	0%	0%	0%
opportunities to collaborate with colleagues	0%	0%	0%
quality of graduate students	0%	8%	0%
quality of undergraduate students	0%	0%	0%
quality of the facilities	0%	0%	0%
lack of support for teaching	0%	0%	0%
lack of support for professional development	0%	6%	0%
lack of assistance for grant proposals	0%	0%	0%
absence of others like me	8%	11%	0%
commute	0%	0%	0%
cost of living	0%	8%	0%
research requirements for t and p	11%	6%	0%
tenure/promotion requirements in general	0%	0%	0%
tenure/promotion criteria clarity	27%	0%	0%
tenure/promotion process clarity	6%	0%	0%
academic freedom	0%	0%	0%
decline to answer	0%	9%	0%